











ADS is the Premier Trade Organisation for companies in the UK Aerospace, Defence, Security and Space Sectors.

The Importance of Content Analysis for S1000D Implementation

Name of presenter: İsmail BIÇAKÇI, Akın BAKAN

Rank/title of presenter: Technical Documentation Unit Manager, LSA Manager

Company/organization: FNSS Defense Systems, Viya LM&BT

S1000D User Forum, London

October 14-16, 2019









Table of Contents

- Company Structures of FNSS and Viya
- ACV AD Platform Project
- > Technical Documentation Process of FNSS and Viya
- > Task Sharing Between FNSS and Viya
- S1000D Implementation Phases
 - Phase One: Planning
- Detailed Content Analysis Results
- Project Plan With and Without Detailed Content Analysis
- Lessons Learned











































- Kocaeli University Technology Development Center 2010
- Partner with OneStrand since 2014.
- Software Development, LSA Engineering Service, S1000D Implementation
 <u>Projects</u>
 <u>Services</u>
- MILGEM Corvette
- New Type Patrol Ship (YTKB)
- Submarine Rescue Mother Ship (MOSHIP)
- Rescue and Towing Ship (KURYED)
- Seismic Research Ship
- AY Class Submarine Modernization (AYMOD)
- New Type Submarine (YTDA)
- Multipurpose Amphibious Assault Ship
- Diesel Power Group Development Project
- Armored Combat Vehicle Project

- S1000D Implementation
- IETM and Multimedia
- Configuration and Maintenance Management Software
- Technical Documentation Software
- Logistic Support Analysis









ACV AD Platform Project



The ACV AD Platform is designed to carry great payloads such as heavy air-defence platforms. The ACV AD Platform also provides ballistic and mine protection. The ACV AD constitutes an ideal platform in terms of command-and-control, largescale mobile radar systems, artillery fire support, and pedestal mounted artillery and missile systems. There are two different variants in this Project.

Development Phase completed - 2 WSV and 1 CCV

Serial Production is ongoing - 40 WSV and 13 CCV (2018-













ACV AD Platform Project

<u>Project Requirement</u>: Technical Documents in IETP format

<u>Chosen Method</u>: Converting the legacy documents of two types of

similar Armed Vehicle Systems to S1000D and

generate IETPs.

<u>Inputs</u>

<u>Outputs</u>

- 9.000 pages of technical content
 - Operator Manuals
 - Intermediate Maintenance Manuals
 - Depot Level Maintenance Manuals
 - Illustrated Parts Catalogues (IPC)
- IPC in Excel Format
- Illustrations of IPC (.cgm)
- 3D Models of Systems

- 2.774 Data Modules
- 4.020 Illustrations (.cgm)
- 307 Multimedia Objects (.mp4)
- 8 Publication Modules









FNSS Technical Documentation Process

Maintainability

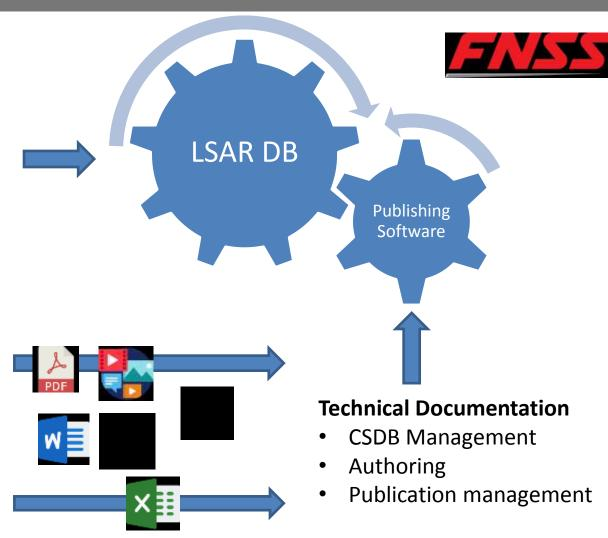
- Maintenance tasks
 - Technical descriptions
 - Required conditions
 - Required persons
 - Support equipments
 - Consumables and spares
 - Safety conditions

Usability

- Operator/Crew information
 - Operation procedures
 - Controls/Indicators

Reliability

- Fault Information
 - Fault reports
 - Isolation procedures





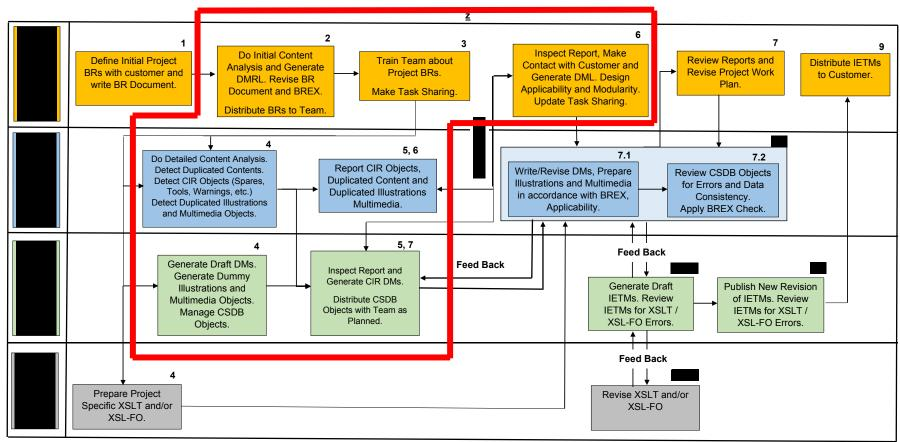






VIYA Technical Documentation Process

Content Analysis Activities











Task Sharing Between FNSS and Viya

Decide what to do

Review IETMs and

quality assurance

about duplicates

FNSS

- Prepare Technical
 Documents as PDFs
 by using engineering and OEM data
- Create illustrations that support content by using 3D Models
- Update contents in accordance with design activities
 - Define Project's animation requirements
 - Review and give guidance about Animations

- Do Content Analysis on PDFs to detect duplicates and check content/data consistency between PDFs
- Define Project BRs
 Define IETM interface and functionality
 Convert Technical Documents to CSDB Objects by using PDFs
 - Add hotspots on illustrations
 - Revise CSDB Objects in accordance with Revised PDFs
 - Design and create
 Animations that support
 content by using 3D
 Models









S1000D Implementation Phases

Planning

- Project BR Development
- Content Analysis
- Applicability Design
- Data Listing and Task Sharing

Authoring

- Generating Draft DMs and Dummy Illustrations
- Writing DMs and Make Quality Checks on DMs
- Creating Illustrations
- Creating Multimedia and Audio Files

Publishing

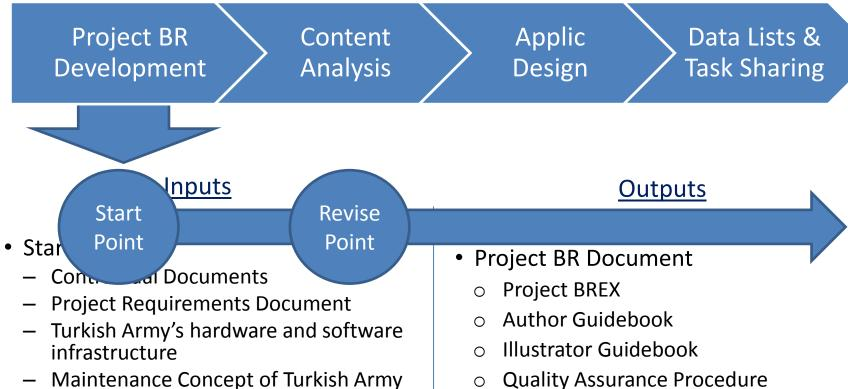
- Publish Draft Versions of IETMs
- Quality Checks on Draft IETMs
- Feed Back and Revise
- Release IETMs and Distribute to Customer











- Revise Point;
 - Content Analysis Results

BR Document of FNSS

BR Document of Viya

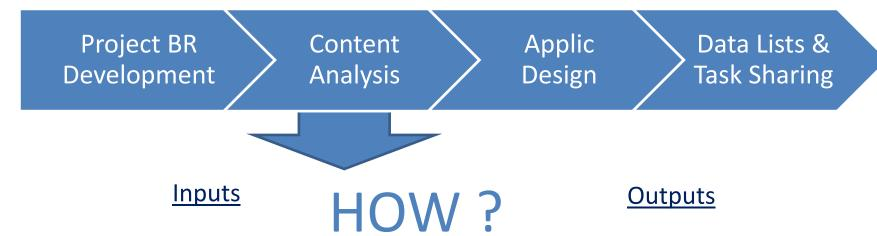
- **Quality Assurance Procedure**
- IETM Functionality and Interface **Document**
- **Training Materials**











- Vehicle Type 1
 - Operator Manual (PDF)
 - Intermediate Maintenance Manual (PDF)
 - Depot Level Maintenance Manual (PDF)
 - Illustrated Parts Catalogues (PDF and Excel)
- Vehicle Type 2
 - Operator Manual (PDF)
 - Intermediate Maintenance Manual (PDF)
 - Depot Level Maintenance Manual (PDF)
 - Illustrated Parts Catalogues (PDF and Excel)

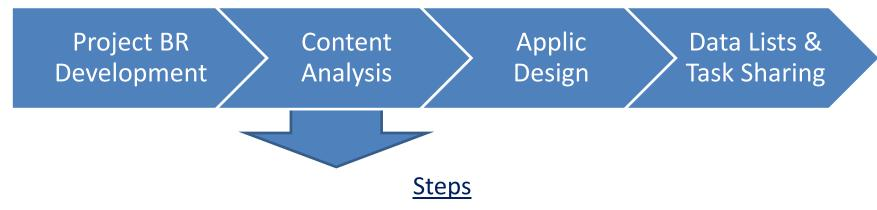
- DM Lists (Duplicates included)
- Illustration Lists (Duplicates included)
- Multimedia Lists (Duplicates included)
- CIR Objects Lists
- Define Software needs.
- Plan Task Sharing and Man Hours



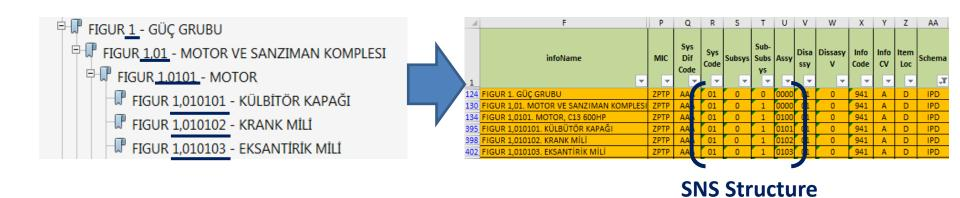








1. Inspect IPC documents and build Project SNS structure, list IPC DMs.



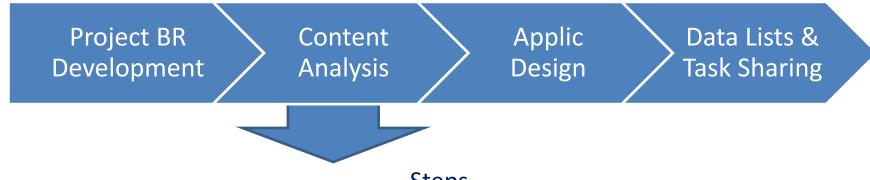
2019-10-15/16











<u>Steps</u>

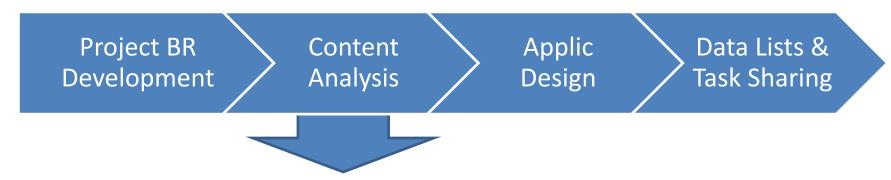
- Read and compare all technical documents with each other and;
 - Decide DMs' modularity level,
 - Divide document contents to DMs in accordance with SNS structure and list potential DMs,
 - List potential Illustrations in accordance with SNS structure,
 - List potential multimedia objects in accordance with SNS structure,
 - Mark duplicated contents,
 - Mark contents that can be defined with applicability,
 - Define additional software needs
- 3. Share lists and notes with FNSS and decide what to do about duplicated content and potential applicability issues.











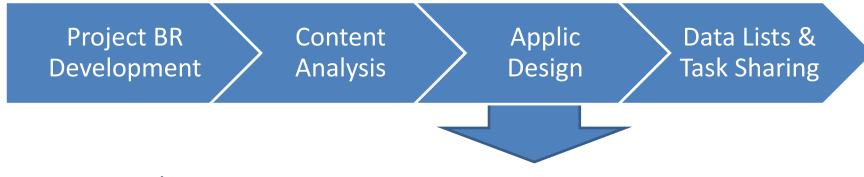
infoName	Vehicle Model	Document Name	Page No (Start)	(End)	Total Pages	techName	MIC	Sys Dif Code	Sys Code	Subsys	Sub- Subsys	Assy	Disassy	Dissasy V	Info Code	Info CV		Schema	Author	Status	Revision Req.	Comment	DMC Code	Uniqe Check	Same as
3.1 KARADA KULLA	Ty re 1	Op ROV	Seo	3∂. S	14,00	JIVI	ZPTP	AAA	00	0	0	0000	00	AAA	130	Α	D	CREW	Doğa	Done	X	Fark yok. / Bu DM'de	DMC-ZPTP-AAA-	Uniqe	
3.1.1 Karada Kulla	Ty le 1	Operator Man	294,00	297,00	3,00	ZPTP	ZPTP	AAA	00	0	0	0000	00	AAA	130	В	D	CREW	İptal	Cancel		Fark yok.	DMC-ZPTP-AAA-	Uniqe	
3.1.2 Karada Kulla	Ty e 1	Operator Man	298,00	299,00	1,00	ZPTP	ZPTP	AAA	00	0	0	0000	00	AAA	130	C	D	CREW	İptal	Cancel		Fark yok.	DMC-ZPTP-AAA-	Uniqe	
3.1.3 Eğim Tırman	Ty le 1	Operator Man	300,00	301,00	1,00	ZPTP	ZPTP	AAA	00	0	0	0000	00	AAA	130	D	D	CREW	İptal	Cancel		Fark yok.	DMC-ZPTP-AAA-	Uniqe	
3.1.4 Eğim İnme	Ty e 1	Operator Man	302.00	303,00	1.00	as des	ZCTP	►V	100	fbı	0	0000	.00	AAA	130	Ε	D	CREW	İptal	Cancel		Fark yok.	DMC-ZPTP-AAA-	Uniqe	
3.1.5 Yan Eğimde H	Ty c1	Operator Man	904,00	303,00	1,00	MEM 02	ZP7P	<i>1</i>) jo	I (U)		COL	awic	AAA	130	F	D	CREW	İptal	Cancel		Fark yok.	DMC-ZPTP-AAA-	Uniqe	
3.1.6 Engel Geçme	Ty e 1	Operator Man	306,00	307,00	1,00	ZPTP	ZPTP	AAA	00	0	0	0000	00	AAA	130	G	D	CREW	İptal	Cancel		Fark yok.	DMC-ZPTP-AAA-	Uniqe	
3.1.7 Hendek Geçr	Ty le 1	Operator Man	307,00	308,00	1,00	ZPTP	ZPTP	AAA	00	0	0	0000	00	AAA	130	Н	D	CREW	İptal	Cancel		Fark yok.	DMC-ZPTP-AAA-	Uniqe	
3.1.8 Mihver Dönü	Ty e 1	Operator Man	308,00	309,00	1,00	ZPTP	ZPTP	AAA	00	0	0	0000	00	AAA	130	J	D	CREW	İptal	Cancel		Fark yok.	DMC-ZPTP-AAA-	Uniqe	
3.1.9 Aracın Durdu	Type 1	Operator Man	308,00	309,00	1,00	ZPTP	ZPTP	AAA	00	0	0	0000	. 00	AAA .	130	K	D	CREW	İptal	Cancel		Fark yok.	DMC-ZPTP-AAA-	Uniqe	
3.2 SUDA KULLANI 3.2 SUDA KULLAN	Type 1	O prator I is		5 (2)	36	ZEEP V	ZF?	7 L @		(E)	A			D41	W	Α	D	CREW	Doğa	Done	X	*Şekil 3-10. Akıntılı S	DMC-ZPTP-AAA-	Uniqe	
3.2 SUDA KULLAN	Type 2	erator Man	305,00	322, 0	15,00	ынпец	ZPTP	BBB	00	0	0	0000	00	AAA	161	Α	D	CREW	Doğa	Cancel		Fark yok.	DMC-ZPTP-BBB-	Uniqe	
FIGUR 5,02. PARK	Type 1	RESIMLI YEDE	308,00	309,00	1,00	PARK FRENÍ M	ZPTP	AAA	OН	0	5	0200	01	0	941	Α	D	IPD	oftware			Park Freni değişmiş	DMC-ZPTP-AAA-	Uniqe	
2.4 PARK FRENÍ	Type 1	Operator 🎮	C 60 D4 A	/ @ 00S	(49)	erate	2 PT P	WAS	\pm	an	ie (OT O	nte	NΑ	141	1	T.		Do a			Ra k yok.	DMC-ZPTP-AAA-	Uniqe	
21.2.1.37 0030-08	Type 1	Depot Level	1121,00	1122,00	1,00	MOTOR, C13 60	ZPTP	AAA	01	0	1	0100	20	AAA	420	C	D	ESCRIPTI	Doğa	Done		7	DMC-ZPTP-AAA-	Uniqe	
1.3.3 Park Freni	Type 1	Intermediate	90,00	91,00	1,00	PARK FRENÍ M	ZPTP	AAA	0H	0	5	0200	00	AAA	040	В	D	ESCRIPTI	Erman	Duplic	işebilir (b	Aynı / Birlikteki görs	DMC-ZPTP-AAA-	Uniqe	DMC-ZPTP-AA.
7.1.2 Park Freni	Type 1	Intermediate	#14,00		10	PO FIN M	15P	AVO	ÓН	rac	cale	(2)	T Vo	AAA	040	С	D	ESCRIPTI	Erman	Duplic	ebilir (bkz	Aynı	DMC-ZPTP-AAA-	Uniqe	DMC-ZPTP-AA.
2.4.1 Park Frenini	Type 1	Operator Ma	61,00	62,00	1,00	PARK FRENÍ M	ZPTP	AAA	0H	0	5	0200	00	AAA	130	Α	D	CREW	Doğa	Done	ebilir (bkz	Fark yok.	DMC-ZPTP-AAA-	Uniqe	
21.2.1.38 0030-13	Type 1	Depot Level	1121,00	1122,00	1,00	MOTOR, C13 60	ZPTP	AAA	01	0	1	0100	20	AAA	420	D	D	ESCRIPTI	Doğa	Done			DMC-ZPTP-AAA-	Uniqe	
1.3.3.1 Park Freni	Type 1	Intermediate	91,00	F3.004	1,00	PART FRENI M	ZPTP	A CA	ΩH.	5	-5h	(12))0	.00	AAA	130	С	D	CREW	Doğa	Duplic	işebilir (b	"b" adımı değişmiş	DMC-ZPTP-AAA-	Uniqe	DMC-ZPTP-AA
7.1.2.1 Park Freni	Type 1	Intermediate	114,00	+15,90	1,00	PARK FREN. M	<u>F</u> PPP	AAA	ОН	ıaı	a N	(LZJU	L y ₀	AAA	130	E	D	CREW	Doğa	Duplic	ebilir (bkz	Aynı	DMC-ZPTP-AAA-	Uniqe	DMC-ZPTP-AA











<u>Inputs</u>

- Content Analysis Results
 - DM Lists
 - Illustration Lists
 - Multimedia Lists
- FNSS authority

Outputs

- Applicability Cross-Reference Table (ACT)
- Conditions Cross-Reference Table (CCT)
- Products Cross-Reference Table (PCT)
- Applicability Implementation Guide









<u>Inputs</u>

- Content Analysis Results
 - DM Lists
 - Illustration Lists
 - Multimedia Lists
- FNSS authority

Outputs

- DM Lists (Duplicates included)
- Illustration Lists (Duplicates included)
- Multimedia Lists (Duplicates included)
- CIR Objects Lists
- Distribute lists to Team and make assignments









Project BR Development Content Analysis Applic Design

Data Lists & Task Sharing



info	Name	Vehicle Model	Document Name	Page No (Start)	Page No (End)	Total Pages	techName	MIC	Sys Dif Code	Sys Code	Subsys	Sub- Subs ys	Assy	Disa ssy	Dissasy V	Info Code	Info CV	Item Loc	Schema	YAZAR	Durumu
FIGUR 15. SÍS	HAVANLARI MO	Type 2	RESİMLİ YEDEK PARÇA	390,00	391,00	1,00	SİS HAVANLARI MOI	ZPTP	BBB	15	0	0	0000	01	0	941	Α	D	IPD	Software	
2.35 SİS HAVA	NLARI	Type 1	KULLANICI VE KULLAN	207,00	209,00	2,00	SİS HAVANLARI MOI	ZPTP	AAA	15	0	0	0000	00	AAA	040	Α	D	ESCR PTI	Doğa	Bitti
2.35 SİS HAVA	NLARI	Type 2	KULLANICI VE KULLAN	206,00	209,00	3,00	SİS HAVANLARI MOI	ZPTP	BBB	15	0	0	0000	00	AAA	040	Α	D	ESCR PTI	Doğa	Bitti
22.1 SİS HAVA	NLARININ TANI	Type 1	BİRLİK SEVİYESİ BAKIN	905,00	906,00	1,00	SİS HAVANLARI MOI	ZPTP	AAA	15	0	0	0000	00	AAA	040	В	D	ESCR PTI	Doğa	Bitti
22.1 SİS HAVA	NLARININ TANI	Type 2	BİRLİK SEVİYESİ BAKIN	909,00	910,00	1,00	SİS HAVANLARI MOI	ZPTP	BBB	15	0	0	0000	00	AAA	040	В	D	ESCR PTI	Doğa	Bitti
			KULLANICI VE KULLAN			-,	SİS HAVANLARI MOI		AAA	15	0	0	0000	00	AAA	121	Α	D	CR W	Doğa	Bitti
22.1.1 Sis Hav	anı Mermisinir	Type 1	PIPLIK SEVİYEĞI BAKIN	907,00	908,00	1,00	SİS HAVANLARI MOI	ZPTP	AAA	15	0	0	0000	00/		121	1	D	CP W	Doğa	Kullanıcıda var
2.35.2 Sis Hav	anlarının Ateşl	Type 1	RIPLİK SEVİYLƏİ BAKIN KULLANICI VE KULLAN	210,00	211,00	1,60	SIS HAVANLARI MOI	ZPTP	AAA	15	0	0	0000	00	AAA	130	*	D	CR W	Doğa	Bitti
22.1.2 Sis Hav	anlarının Ateşl	Type 1	BİRLİK SEVİYESİ BAKIN	907,00	908,00	1,00	SİS HAVANLARI MOI	ZPTP	AAA	15	0	0	0000	00	AAA	130	В	D	CR W	Doğa	Kullanıcıda var
2.35.3 Sis Hav	anlarının Ateş /	Type 1	KULLANICI VE KULLAN	211,00	212,00	1,00	SİS HAVANLARI MOI	ZPTP	AAA	15	0	0	0000	00	AAA	142	Α	D	CR W	Doğa	Bitti
22.1.3 Sis Hav	anlarının Ateş /	Type 1	BİRLİK SEVİYESİ BAKIN	907,00	908,00	1,00	SİS HAVANLARI MOI	ZPTP	AAA	15	0	0	0000	00	AAA	142	В	D	CR W	Doğa	Kullanıcıda var
2.35.4 Sis Hav	vanlarının Boşal	Type 1	KULLANICI VE KULLAN	211,00	212,00	1,00	SİS HAVANLARI MOI	ZPTP	AAA	15	0	0	0000	00	AAA	151	Α	D	CR W	Doğa	Bitti
22.1.4 Sis Hav	anlarının Boşal	Тураль	BİRLİK SEVİYESİ BAKIN	907,00	908,00	1,00	SİS HAVANLARI MOI	ZPTP	AAA	15	0	0	0000	00	AAA	151	В	D	CREW	Doğa	Kullanıcıda var
FIGUR 16. SU	TAHLİYE SİSTEM	Type 1	RESİMLİ YEDEK PARÇA	399,00	401,00	2,00	SU TAHLİYE SİSTEMİ	ZPTP	AAA	16	0	0	0000	01	0	941	Α	D	IPD	Software	
2.60 SU TAHLI	YE SİSTEMİ	Type 1	KULLANICI VE KULLAN	291,00	292,00	1,00	SU TAHLİYE SİSTEMİ	ZPTP	AAA	16	0	0	0000	00	AAA	040	Α	D	ESCR PTI	Yalçın	Bitti
			BİRLİK SEVİYESİ BAKIN				SU TAHLİYE SİSTEMİ	ZPTP	AAA	16	0	0	0000	00	AAA	040	В	D	ESCR PTI	Yalçın	Bitti
25.3 ÖN SÜZ (GECİN DEĞİŞTİRI	Type 1	BİRLİK SE <u>VİYES</u> İ BAKIN	951,00	952,00	1,00		ZPTP	AAA	16	0	0	0000	00	AAA	921	4	D	ROCE DUF	Yalçın	Bitti
25.4 ÖN SİNTİ	NE POMPASININ	Type 1	K SE (i) E SVE ASIN	95 P,0	95-00	25	ISTAMI STEMI	ZPTP	AAA	16	0	0	0000	00	A WATER		A	D	NOC. DUF	Yalçın	Bitti
25.5 ÖN SİNTİ	NE POMPASI BO	Type 1	BİRLİK SEVİYESİ BAKIN	955,00	957,00	2,00	SU TAHLİYE SİSTEMİ	ZPTP	AAA	16	0	0	0000	00	AAA	921	С	D	ROCE DUF	Yalçın	Bitti
25.6 MOTOR E	BÖLMESİ SU SEV	Type 1	BİRLİK SEVİYESİ BAKIN	958,00	959,00	1,00	SU TAHLİYE SİSTEMİ	ZPTP	AAA	16	0	0	0000	00	AAA	921	D	D	ROCE DUF	Yalçın	Bitti
25.7 ÖN SU SE	VİYE SENSÖRÜN	Type 1	BİRLİK SEVİYESİ BAKIN	960,00	961,00	1,00	SU TAHLİYE SİSTEMİ	ZPTP	AAA	16	0	0	0000	00	AAA	921	E	D	ROCE DUE	Yalçın	Bitti









Detailed Content Analysis Results

- It was found that 128 pages of content were included in all 6 maintenance manuals.
- 3.835 pages of content is written with applicability concept to prevent duplicated DMs.
- Applicability concept applied to 1.017 DMs.
- 1073 DMs used for both systems technical documents without using applicability.
- 769 duplicated illustrations detected. 4.020 of 4.789 total illustrations are prepared as CSDB object.









Project Plan With and Without Detailed Content Analysis

Without Detailed Content Analysis

- Applicability concept is not used
- 3.789 DMs are written
- 347 Multimedia Objects created
- 4.789 Illustrations created
- 9.000 pages converted to DMs

With Detailed Content Analysis

- Applicability concept is used
- 2.774 DMs are written
- 307 Multimedia Objects created
- 4.020 Illustrations created
- 4.525 pages converted to DMs










Lessons Learned



- Detailed content analysis has benefits in terms of resource allocation.
 - 25% less DMs
 - 10-15% less multimedia objects / illustrations
 - Early completion of Project (10% savings in total Project time)
- Make sure that 3D models are up to date for animations.
 When the time comes, to avoid delays for obtaining the models.
- Establishment good communication and fast data transfer between the two parties ensure a good follow-up of the project schedule.
- To have a mindset that allows authoring in a way that enables reuse of data provides great advantages.
- Converted legacy data can be used in future projects.









Thank you

for your attention!

Questions?